

The Evolving State of Med-Surg COST **HIGH PATIENT-STAGNANT** STAFF TURNOVER, **INCREASING** PATIENTS,



ACUITY AND

TECHNOLOGY & INNOVATIONS **CONSTRAINTS**

TO-NURSE RATIOS

RETENTION AND TRAINING CONSTANT CHANGE AND INCREASED COMPLEXITY IN MED-SURG REQUIRE A COMPREHENSIVE SOLUTION

Optimized Patient Safety

Enhanced Patient Satisfaction

Advanced Caregiver-Focused Technology



Optimized Patient Safety







十







Fall Prevention

Pressure Injury Prevention

Early Recognition of Patient Deterioration

Real-Time Incontinence Detection

Enhanced Patient Satisfaction

Advanced Caregiver-Focused Technology

Help Prevent the 'Never Event' That Happens Daily to Canadian Patients



1.3 – 11.5 rate of falls per 1000 patient days ^{2,3}



\$30,000+

average additional cost of hospitalization after a serious fall injury ⁴

\$2 billion

Estimated annual direct healthcare costs for falls in Canada ⁵



Falls affect
patients' physical
and
psychological
health

through pain, injuries, decreased function, immobility, loss of independence and reduced quality of life ^{2, 6}



Falls also affect caregivers

through risk of injury, mental and emotional impact, workflow impact, calls from family members, back injuries assisting patients during or after a fall

THE IMPACT OF **FALLS**

FALLS ARE PREVALENT AND AFFECT MORTALITY RATES

OF HOSPITAL PATIENT FALLS RESULT IN PHYSICAL INJURY 6

3.4%

OF ALL FALL-RELATED **HOSPITALIZATIONS (FRHs)** IN CANADA RESULTED FROM IN-HOSPITAL FALLS 7

19.5%

OF THESE FRHS EPISODES, **CAUSED BY AN** IN-HOSPITAL FALL, LED TO AN IN-HOSPITAL MORTALITY 7



34 DAYS OF INCREASED LENGTH OF STAY 6

Elevate Care: Optimize Patient Safety with Safeview®+ System and 3-Mode Bed Exit

HILLROM™ 3-MODE BED EXIT ALARM AND FALL PREVENTION PROGRAM HELPED RESULT IN:

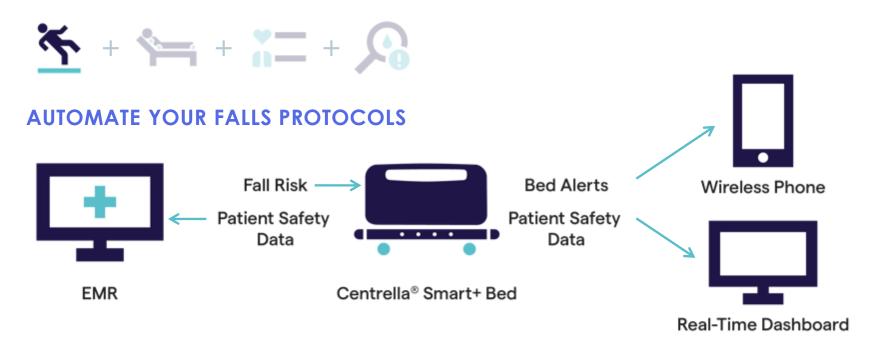
↓ 23% REDUCTION IN TOTAL FALLS.

↓ 58% REDUCTION IN FALLS WITH MODERATE/MAJOR INJURY.

over a four-year period according to a study conducted at San Francisco General Hospital.⁸



NaviCare® Patient Safety





PROVEN TO REDUCE THE AVERAGE RATE OF FALLS BY 62%.

Reduce the Prevalence of Pressure Injuries And Overall Cost of Care

PRESSURE INJURIES ARE PREVALENT, EXTEND LENGTH OF STAY AND ADD TO OVERALL COST OF CARE

THE OVERALL PREVALENCE
OF PRESSURE ULCERS
ACROSS ALL HEALTHCARE
SETTINGS IN CANADA IS

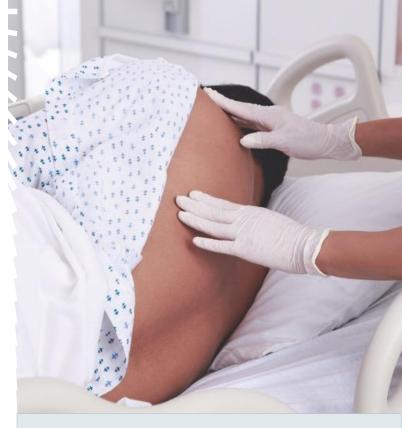
26%

WITH ABOUT 70% OF THESE WOUNDS CONSIDERED PREVENTABLE 10

Using the IPUP™ Survey + Hillrom™ and WOCN® Surface Algorithm + Hillrom™ Surface Technologies helped a facility achieve a

↓ 33%

REDUCTION
IN PRESSURE INJURY
PREVALENCE. 12



COST:

The cost of treating pressure injuries can range from \$2,450/month to \$12,648/month¹⁰

Hospital Acquired PI Treatment¹¹

Stage 2 = \$44,000

Stage 4 = \$90,000

Pressure Injury Prevention



Centrella® max Surface



Focused Advanced Microclimate® Technology

 Removes up to 4X more heat and 7X more moisture.¹³



Weight-Based Pressure Redistribution

- Up to 13% less peak sacral pressure. 13



Enhanced Turn Assist

- More effective turn in 77% less time. 15

Centrella® pro Surface



Targeted Pressure Redistribution

- Up to 21% less peak sacral pressure. 13



Enhanced Comfort

- Rated 5X more comfortable.14



Enable Earlier Recognition of Patient Deterioration



CONTACT-FREE, CONTINUOUS MONITORING, POWERED BY EARLYSENSE

The only contact-free, continuous monitoring solution integrated into a platform, designed for the med-surg patient.

Continuous monitoring in an inpatient 33-bed med-surg unit led to:¹⁶

Reduction in Number of Code Blue Events

Reduction in Number of ICU days on patients transferred from med-surg

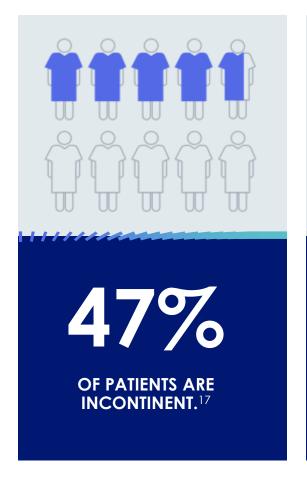
Reduction in Length of Stay

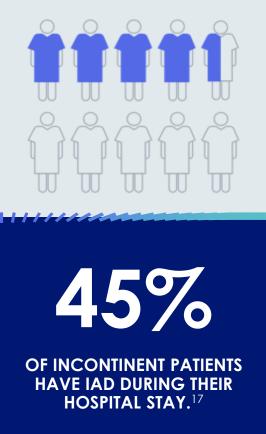


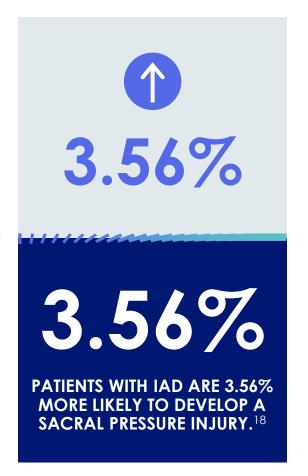
Earlier Recognition of Patient Deterioration



Elevate the Patient Experience and Enhance Safety Through Real-Time Incontinence Management.







WatchCare™ Incontinence Management System



PROTECT PATIENT'S SKIN

IMPROVE PATIENT EXPERIENCE

OPTIMIZE CAREGIVER EFFECTIVENESS

- Provides timely alerts to help reduce patient exposure to moisture
- May minimize the threat of painful IAD and full-thickness pressure injuries

- Allows resting patients to be monitored without awkward incontinence checks
- Eliminates the embarrassment of self-reporting and promotes dignity
- Promotes responsiveness to incontinent events
- Provides caregivers with information to prioritized the right patient, at the right time

SKIN CAN BE COMPROMISED IN AS LITTLE AS 15 MINUTES AFTER EXPOSURE TO MOISTURE, DESPITE THE USE OF A PREMIUM UNDERPAD. 19

IN A MED SURG UNIT,
TIME WAS REDUCED FROM:

2+ HOURS

→ 19 MINUTES

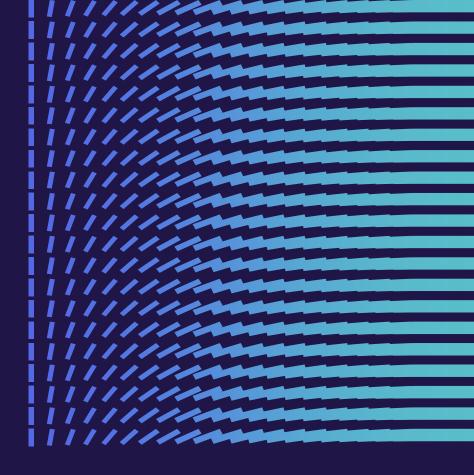
FOR SKIN EXPOSED TO MOISTURE.²⁰



Enhanced Patient Satisfaction

Optimized Patient Safety

Advanced Caregiver-Focused Technology



Centrella® Smart+ Bed Technology

DESIGNED WITH THE PATIENT EXPERIENCE IN MIND



"The bed is very comfortable. Easy to use, has awesome features. I like how you can adjust the firmness on your own, and that the remote for the bed controls everything."



COMMUNICATION

NURSE CALL FEATURE:

Only visible when connected to nurse call and provides audible and visible confirmation of placed calls.

COMFORT

Comment from a patient about the Centrella® Smart+ bed at a 350-bed facility in Michigan.

CONVENIENCE

USB PORT AND DEVICE STORAGE AREA:

Patients can conveniently charge personal devices and store personal items.

Transforming the Patient Experience with the Experience POD™ Device

The Experience POD™ device offers a control panel, USB charging, and personal device holder to help bring home entertainment to the hospital. While in bed, patients can use their own devices to surf the internet, stay in touch with family and friends, and access entertainment such as Netflix and HBO- all hands free!

THE EXPERIENCE POD™ DEVICE ALSO INCLUDES:

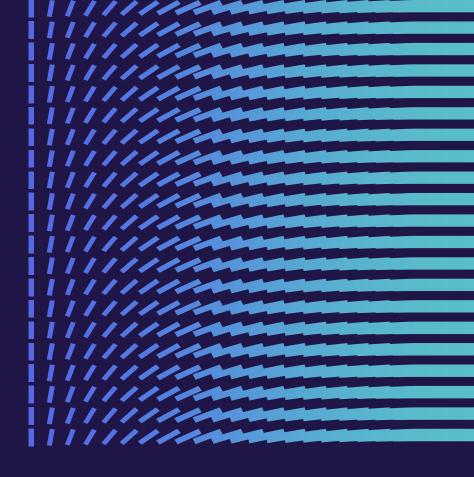
- Location to mount and charge a personal device
- Patient controls, including comfort adjust
- Active nurse call button



Advanced Caregiver-Focused Technology

Optimized Patient Safety

Enhanced Patient Satisfaction



The Demands on the Med-Surg Nurse Continue to Increase



There are only <u>828</u> registered nurses per <u>100,000</u> people in Canada.²²



Graphical Caregiver Interface (GCI)[®] Touchscreen

THOUGHTFULLY DESIGNED FOR EASE-OF-USE AND EFFICIENCY





3-mode Bed Exit Alert Setting





Contact-Free, Continuous Monitoring

Surface Menu





Scale Functions/ Settings

Help Menu



Technology Focused on Keeping Caregivers Safe

HELPS REDUCE THE STRESS AND STRAIN ON CAREGIVERS







PATIENT TRANSPORT

INTELLIDRIVE® POWERED TRANSPORT:

Reduce the stress and strain, especially during long patient transports.

PATIENT TURNS

ENHANCED TURN ASSIST:

Turn patients up to 30 degrees in 30 seconds –

77% MORE EFFECTIVE

than other beds. 15

PATIENT REPOSITIONING

BOOST® POSITIONING FEATURE:

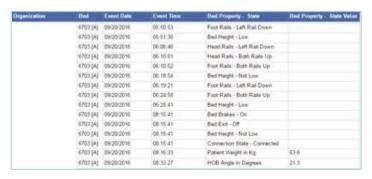
Places bed in optimal position to boost patients towards the head of bed.

Smart Bed Technology Enables Wired or Wireless Bed Connectivity

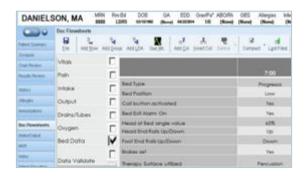
MAKES BED DATA VISBLE, USEFUL AND ACTIONABLE TO AID IN YOUR PATIENT SAFETY INITIATIVES



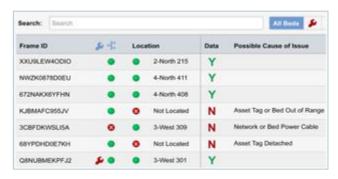
Status Board: Visibility into patient bed safety status from outside the patient room.



Enterprise Reporting: Reports that provide analytics to drive continuous improvement.



EMR Integration: Data sent directly to the EMR to reduce manual documentation.



Device Manager: Troubleshooting information for increased bed up-time.



Centrella® Smart+ Bed

THE EXTENSION OF YOUR CARE TEAM

Centrella® Smart+ Bed

Therapeutic Surfaces



Therapeutic Surfaces

THE EXTENSION OF YOUR CARE TEAM

Centrella® Smart+ Bed

Therapeutic Surfaces

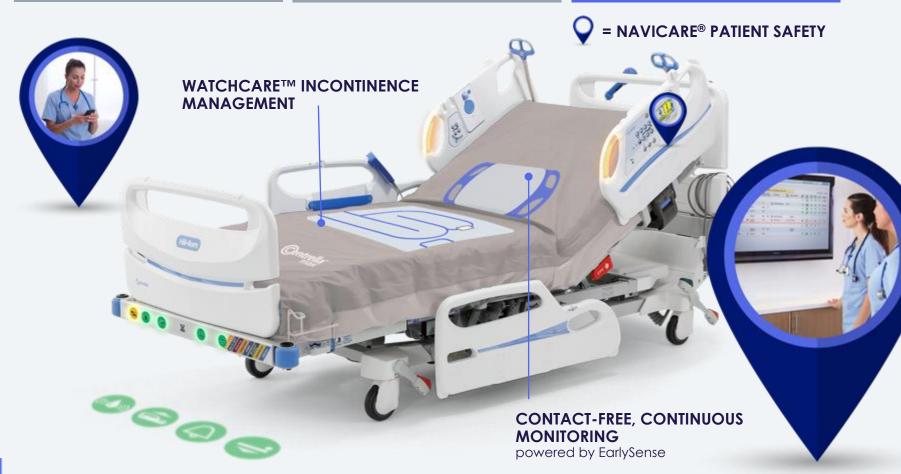


Patient Safety Applications

THE EXTENSION OF YOUR CARE TEAM

Centrella® Smart+ Bed

Therapeutic Surfaces



Centrella® Smart Bed Solution

THE EXTENSION OF YOUR CARE TEAM

Centrella® Smart+ Bed

Therapeutic Surfaces



THE BED IS JUST THE BEGINNING.

INNOVATION THAT EVOLVES WITH YOU.

The Centrella® Smart+ bed is not just a bed. It's a future-proofed investment that evolves with your needs through a roadmap of innovations, only offered by the Centrella platform.

AS YOUR NEEDS EVOLVE, SO DOES THE CENTRELLA® SMART+ BED:



Data and alert connectivity



Falls protocol automation



Contact-free, continuous monitoring



Incontinence detection





Hillrom believes the complete Med-Surg environment helps accelerate patient recovery by contributing to patient safety, patient satisfaction and managing costs in a healthcare facility.

ADVANCING CONNECTED CARE THROUGH OUR MED-SURG SOLUTIONS.



Smart Beds & Surfaces



Safe Patient Handling & Mobility



Patient Monitoring



Care Communications



SmartCare™ Services

Explore the Med-Surg Solution on hillrom.com

Appendix

Centrella® Smart+ Bed

STANDARD FEATURES AND OPTIONS

Value driven and upgradeable Centrella® Smart+ Bed solution offerings.



STANDARD FEATURES

Enhanced 3-Mode Bed Exit	Graphical Caregiver Interface (GCI) Touchscreen
Motion Activated Nightlight	One-button chair
One-button Patient Stand Assist	Scale (KG/LBS)
Advanced SlideGuard® Technology	Battery Back-up
Foley Position Limit	Digital Angle Indicator
Trendelenburg/Reverse Trendelenburg	Four Corner Brake and Steer
Dampen Emergency CPR	Line and Cord Management
Device Storage Area	Four IV Pole Sockets
Integrated Urinal Holders	Integrated Restraint Holders
FlexAfoot™ Powered Bed Extension	Drainage Bag Holder
WiFi Module	Scalability

PACKAGE 255

Advanced Patient Pendant
USB Charging
Verbal Safety Prompts
Patient Safety Apps: Contact-Free, Continuous Monitoring Capable
PACKAGE 355
Includes Package 255
Includes Package 255 Centrella® max Powered Air Surface
Centrella® max Powered
Centrella® max Powered Air Surface

A LA CARTE OPTIONS

Centrella® core Surface	Second Advanced Patient Pendant
Centrella® pro Surface	Active Nurse Call Button
Centrella® max Powered Air Surface	Universal TV and Lighting Controls
SafeView®+ System	Second Graphical Caregiver Interface (GCI) Touchscreen
IllumiGuide™ Siderail Handgrip	Accessory Outlet
5 th Wheel Steering	Patient Safety Apps: NaviCare® Patient Safety Contact-Free, Continuous Monitoring WatchCare™ Incontinence Detection System
IntelliDrive® Powered Transport	
Comfort Edition 40" Width	
Obstacle Detection® System	



- SafeView®+ System
- Enhanced 3-mode bed exit
- IllumiGuide™ Siderail
 Handgrip
- Motion-activated nightlight
- Verbal safety prompts





- SAFEVIEW®+ SYSTEM
- Enhanced 3-mode bed exit
- IllumiGuide™ Siderail Handgrip
- Motion-activated nightlight
- Verbal safety prompts

Helps caregivers monitor patient safety at-a-glance with easy-to-read visual projections.





- SafeView®+ System
- ENHANCED 3-MODE BED EXIT
- IllumiGuide™ Siderail
 Handgrip
- Motion-activated nightlight
- Verbal safety prompts

Includes silence, auto reset, and visual/audible safety prompts.





- SafeView®+ System
- Enhanced 3-mode bed exit
- ILLUMIGUIDE™ SIDERAIL HANDGRIP
- Motion-activated nightlight
- Verbal safety prompts

Enhances visibility to safely guide patients back to bed.





- SafeView®+ System
- Enhanced 3-mode bed exit
- IllumiGuide™ Siderail
 Handgrip
- MOTION-ACTIVATED NIGHTLIGHT
- Verbal safety prompts

Illuminates the path to guide patients to and from the bed.





- SafeView®+ System
- Enhanced 3-mode bed exit
- IllumiGuide™ Siderail
 Handgrip
- Motion-activated nightlight
- VERBAL SAFETY PROMPTS





Therapeutic Surfaces Overview



Centrella® max Surface

Centrella® pro Surface Centrella® core Surface







Centrella® max Surface

ADVANCED TECHNOLOGY DELIVERING SUPERIOR PRESSURE REDISTRIBUTION AND MICROCLIMATE MANAGEMENT

Focused Advanced Microclimate® Technology

 Removes up to 4X more heat and 7X more moisture.¹³


Enhanced Turn Assist

- More effective turn in 77% less time. 15

Weight-based Pressure Redistribution

- Up to 13% less peak sacral pressure. 13







Centrella® pro Surface

TARGETED AND CUSTOMIZED NON-POWERED PRESSURE REDISTRIBUTION FOR OPTIMAL PATIENT SUPPORT AND COMFORT

Targeted Pressure Redistribution

- Up to 21% less peak sacral pressure. 13

Enhanced Comfort

- Rated 5X more comfortable.14







Centrella® core Surface

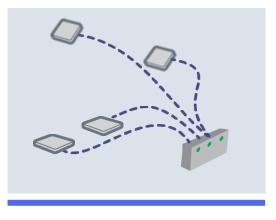
NON-POWERED PRESSURE REDISTRIBUTION DESIGNED TO ENHANCE PATIENT COMFORT

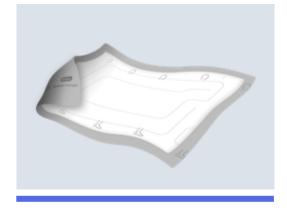
Multi-layer Foam Construction

- Up to 11% less peak sacral pressure. 13



WatchCare™ Incontinence Management System







MONITOR

DETECT

INFORM





3-mode Bed Exit Alert Setting





Contact-Free, Continuous Monitoring

Surface Menu





Scale Functions/ Settings

Help Menu















e 3-

3-mode Bed Exit Alert Setting





Contact-Free, Continuous Monitoring

Surface Menu





Scale Functions/ Settings

Help Menu









3-mode Bed Exit Alert Setting





Contact-Free, Continuous Monitoring

Surface Menu





Scale Functions/ Settings

Help Menu









3-mode Bed Exit Alert Setting





Contact-Free, Continuous Monitoring

Surface Menu





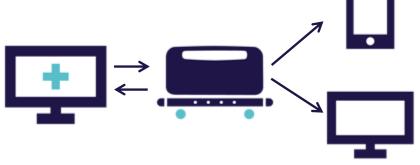
Scale Functions/ Settings

Help Menu





Connectivity Solution Overview



NAVICARE® PATIENT SAFETY

+ REAL-TIME STAFF LOCATING

Alarm Management via Caregiver Presence (Real-Time Staff Locating)

NAVICARE®
PATIENT SAFETY

Bed Safety Alerts to Wireless Phones

(Wireless Phone & Staff Assignment Integrations)

Automatic Arming of Bed Exit Alarm

(NaviCare® Patient Safety)

BASE BED
CONNECTIVITY*

Real-Time Dashboard for Bed Data (Status Board)

Bed Data into EMR (Outbound EMR Integration)

Reporting on Bed State (Enterprise Reporting)

*Wired or wireless



References

- Patient Safety Institute. Never Events for Hospital Care in Canada. Report. Ottawa, 2015. Document. https://www.patientsafetyinstitute.ca/en/toolsResources/NeverEvents/Documents/Never%20Events%20for%20Hospital%20Care%20in%20Canada.pdf.
- Oliver, D, F Healey and T P Haines. "Preventing Falls and Fall-Related Injuries in Hospitals." Clinics in Geriatric Medicine 26.4 (2010): 645-692. https://www.geriatric.theclinics.com/article/S0749-0690(10)00053-4/fulltext.
- 3. Currie, L. Fall and Injury Prevention In: Hughes RG. Ed. Patient Safety and Quality: An Evidenced-Based Handbook for Nurse. Rockville, MD: Agency for Healthcare Research and Quality; (2008)
- 4. Zecevic, Aleksandra A, et al. "Estimating the Cost of Serious Injurious Falls in a Canadian Acute Care Hospital." Canadian Journal on Aging / La Revue canadienne du vieillissement 31 (2012): 139-147. https://muse.jhu.edu/article/479095/pdf.
- Canadian Patient Safety Institute. "Falls." 14 March 2019. Canadian Patient Safety Institute Web Site. https://www.patientsafetyinstitute.ca/en/Topic/Pages/Falls.aspx
- 6. Watson, Barbara J, Alan W Salmoni and Aleksandra A Zecevic. "Falls in an acute care hospital as reported in the adverse event management system." Journal of Hospital Administration 4 (2015). http://www.sciedu.ca/journal/index.php/jha/article/view/6686.
- Canadian Institute for Health Information. "Data Quality Documentation, Hospital Morbidity Database – Current-Year Information." Canadian Institute for Health Information (2012). Retrieved From: https://www.patientsafetyinstitute.ca/en/toolsResources/Documents/Interventions/Reducing%20Falls%20and%20Injury%20from%20Falls/FallsJointReport. 2014_EN.pdf.
- 8. Cuttler, et al. (2015). Beyond the Falling Star: Sustained Decrease in Falls and Injuries with Targeted Bed Exit Alarm, Staff Education Icons, and Patient Education Video. Collaborative Alliance for Nursing Outcomes.
- 9. Hill-Rom Customer (HC). NaviCare® Patient Safety Customer Interview. August 2017. Email results on file.

- Norton, Linda, et al. "Best Practices Recommendations for the Prevention and Management of Pressure Injuries." Foundations of Best Practice for Skin and Wound Management (2018). https://www.woundscanada.ca/docman/public/health-careprofessional/bpr-workshop/172-bpr-prevention-and-managementof-pressure-injuries-2/file.
- Chan, B, et al. "Net costs of hospital-acquired and pre-admission PUs among older people hospitalised in Ontario." Journal of Wound Care (2013).
 https://www.magonlinelibrary.com/doi/full/10.12968/jowc.2013.22.7. 341.
- 12. Hill-Rom Case Study 193131. Data on file.
- 13. Lachenbruch C. 2017. Data on file.
- 14. Smith K. 2017. Data on file.
- 15. Wiggerman N. 2017. Data on file.
- 16. Brown, Harvey, et al. "Continuous Monitoring in an Inpatient Medical-Surgical." The American Journal of Medicine 127.3 (2014). http://www.patientsafetyresearch.org/articlesmay2014/ajm_cont_m onitoring.pdf.
- 17. Gray M and Giuliano K. J Wound Ostomy Continence Nurse. 2017;00(0):1-5.
- 18. Gray M, Giuliano KK. Journal of Wound Ostomy and Continence Nursing 2018; 45(1): 63-7.
- Phipps L, Gray M, Call E. Single Exposure to Clinically Relevant Levels of Moisture Contained by an Incontinence Pad Compromises Skin Health.
- 20. Abbot C, et al. (2019). Incontinence Management System Use Significantly Reduces Incontinence Exposure Time. 2019 American College of Wound Healing and Tissue Repair Conference.
- Lippincott Solutions. "The Three Bs of Med-Surg Nursing." 3 September 2014. Lippincott Solutions Web Site. http://lippincottsolutions.lww.com/blog.entry.html/2014/09/03/the_three_bs_of_med--cEOD.html.
- 22. "Ontario has the worst RN-to-population ratio in Canada: Province must hire more RNs to end hallway nursing." 14 June 2018. Business Insider Web site. Figures from CIHI. https://markets.businessinsider.com/news/stocks/ontario-has-the-worst-rn-to-population-ratio-in-canada-province-must-hire-more-rns-to-end-hallway-nursing-1027018855#.